





SLOVAK REPUBLIC

Investor Presentation October 2021













Slovakia: A Robust Credit Story

Slovakia – At a Glance



Geographical location

Slovakia European Union (Euro Zone members) European Union (Non Euro Zone members)

Key facts

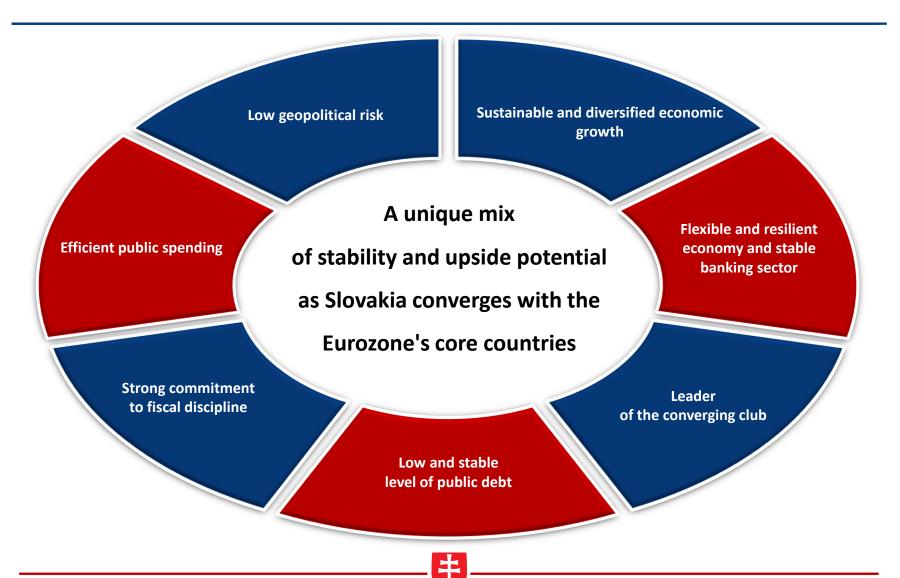
Ratings (Moody's/S&P/Fitch)	A2 (stable) / A+ (stable) / A (negative)
GDP (2020)	€ 91.6 billion
GNI per capita (2019)	€ 17,039
Population (2020)	5.5 million
Real GDP growth (2020)	-4.8%
Inflation (HICP – 2020)	2.0%
Currency	EUR
Key economic sectors	Services, Manufacturing, Wholesale & Retail Trade, Construction
Memberships	OECD, EU, EMU, NATO, Schengen Area
Head of State	President Mrs. Zuzana Čaputová
Capital	Bratislava
Territory	49,034 km²

Source: Eurostat, Ministry of Finance of the Slovak Republic (MoF), National Bank of Slovakia (NBS)



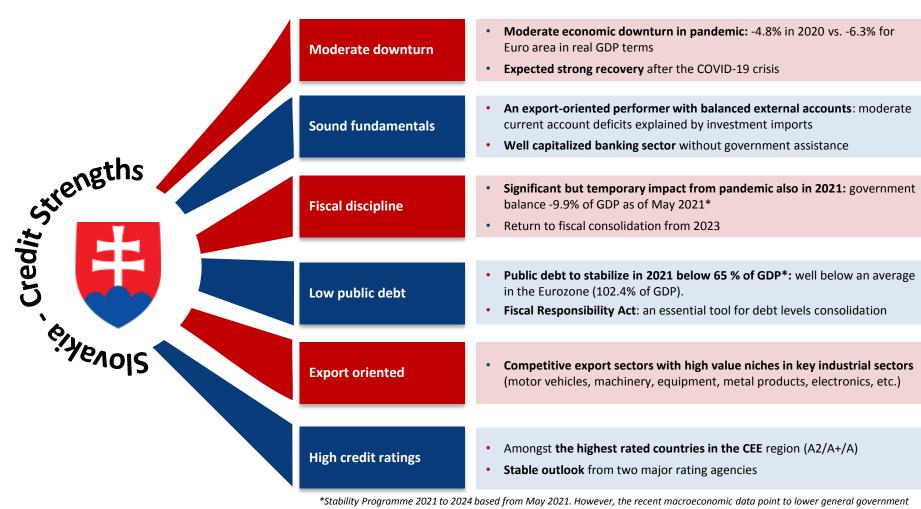
Key Investment Highlights





Slovakia – Credit Strengths in Detail





Transformation Success Story



- ✓ Small and effective government
- ✓ Sustainable and robust GDP growth
- ✓ Commitment to fiscal discipline

- ✓ High share of investment to GDP
- ✓ Export-oriented economy
- ✓ Economic costs of COVID-19 are comparable within the region

SLOVAVIA	2015	2016	2017	2019	2010	2020	20210	20220
SLOVAKIA	2015	2016	2017	2018	2019	2020	2021e	2022e
Real GDP Growth (in %)	4.8	2.1	3.0	3.7	2.5	(4.8)	3.7	4.2
Private Consumption	2.8	3.9	4.7	4.2	2.6	(1.1)	0.1	2.4
Public Consumption	5.3	1.9	1.3	0.1	4.6	0.3	4.9	4.1
Gross fixed capital formation	21.6	(9.3)	3.0	2.7	6.6	(12.0)	(0.3)	16.7
Exports (goods and services)	6.6	5.0	3.6	5.2	0.8	(7.5)	10.5	3.1
Imports (goods and services)	8.5	4.8	3.9	5.0	2.1	(8.3)	10.9	3.9
GNI (real growth p.c. in %, adjusted by GDP deflator)	2.9	3.8	3.8	4.2	2.1	(4.7)	4.8	5.3
Employment Growth (% p.a.)	2.0	2.4	2.2	2.0	1.0	(1.9)	(0.8)	0.8
Unemployment rate (% of labour Force)	11.5	9.6	8.1	6.5	5.8	6.7	7.0	6.7
Inflation (HICP) (% p.a.)	(0.3)	(0.5)	1.4	2.5	2.8	2.0	2.3	4.0
General government balance (% of GDP)	(2.7)	(2.6)	(1.0)	(1.0)	(1.3)	(6.2)	(9.9)*	(5.1)*

*General government balance estimates from Stability Programme of SR from May 2021. Sources: Eurostat, MoF September forecast for 2021, EC for GNI in current prices per head of population.



Structural Reforms for Long-Term Development



The Slovak government remains committed and continues to implement structural reforms to boost competitiveness and quality of life for the country.

EU Recovery and Resilience Plan

- ✓ Investment plans from 2021-2026 in Slovakia will focus on the following 5 key structural areas:
 - Better education
 - Healthy life
 - Effective public administration and digitalization
 - Green economy
 - Competitive and innovative economy
- ✓ Slovakia is the fifth EU member state to be granted approval by the EC for its Recovery and Resilience Plan.

Value for Money (VfM) Initiative

- ✓ Government initiative to raise public spending efficiency (started in 2016)
 - Compulsory spending reviews of at least 50% of government expenditures within the electoral cycle
- Reinforced the Ministry of Finance mandate in 2020:
 - Strengthening the role of the VfM Unit in the investment process and managing the investment centralized budget
 - Efficiency check of investment projects exceeding € 1mn

Improving Tax Collection and Combating Tax Evasion

- ✓ VAT gap has decreased from 37% in 2012 to 16.6 % in 2020
- The decrease is primarily due to measures that increased tax collection:
 - In 2020, online cash registers were introduced to tackle evasion in sectors with the largest VAT gap such as retail, hotels and restaurants
 - In addition, electronic invoicing is expected to be introduced in June 2022

Expected Reform of Fiscal Responsibility Act

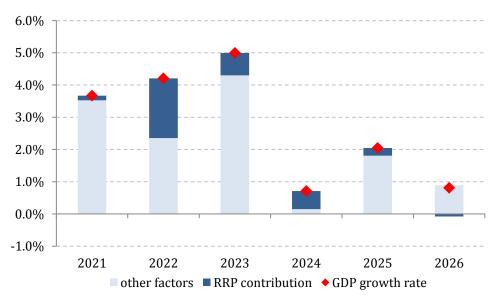
- Implementation of multi-annual expenditure limits to promote effective fiscal policy
- ✓ Net debt basis to provide flexible liquidity management
- Recalibrations of debt thresholds, escape clauses, and respective sanctions
- Stronger emphasis on analytical input into the budgetary process



EU Recovery and Resilience Plan (RRP) Kicks in



RRP contributions to Slovakia's expected GDP growth

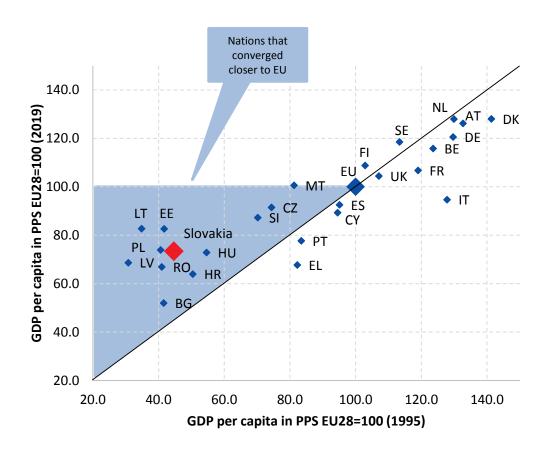


✓ RRP is expected to boost the economy mainly from 2022 to 2025

- Slovak economy is set to grow by 4.2% in 2022, partly due to financial impulse from the RRP
- Public investment funded by the RRP will boost the output by approx. EUR 1 bn each year until 2025

Ongoing Economic Convergence to EU28





- Successful transformation to market economy
- ✓ Fast speed of convergence: 29 p.p. in 24 years
- Current level: 73.3% of the EU28 GDP per capita

Slovakia – A Top Performer among Eurozone Countries



- Slovakia's economic performance declined in 2020 due to coronavirus in line with that of peer countries
- Healthy and competitive external sector and industrial production supported by drawings from EU funds and RRP suggest a high growth potential for Slovakia
- Convergence is almost complete for the unemployment and inflation rates
- Slovakia's Public Debt to GDP is one of the lowest in the region, at around 60% compared to 98% Eurozone average, and therefore has a sufficient room to face COVID-19 emergency
- Net debt in 2020 only at 52.8 % of GDP (net debt = gross debt assets managed by ARDAL)

	Slovakia		Belgium		Finland		Eurozone	
	2019	2020	2019	2020	2019	2020	2019	2020
Real GDP growth (%)	2.5	(4.8)	1.8	(6.3)	1.3	(2.9)	1.5	(6.3)
Inflation – HICP (%)	2.8	2.0	1.2	0.4	1.1	0.4	1.2	0.3
Unemployment rate (%)	5.8	6.7	5.4	5.6	6.7	7.8	7.6	7.9
Current Account Balance (% of GDP)	(2.7)	(0.4)	0.3	(0.2)	(0.3)	0.8	3.1	3.0
Budget Balance (% of GDP)	(1.3)	(6.2)	(1.9)	(9.4)	(0.9)	(5.4)	(0.6)	(7.2)
Structural Budget Balance (% of pot. GDP)*	(2.3)	(4.7)	(2.8)	(5.6)	(1.2)	(3.4)	(1.2)	(3.6)
General Government Gross Debt (% of GDP)	48.2	60.6	98.1	114.1	59.5	69.2	83.9	98.0

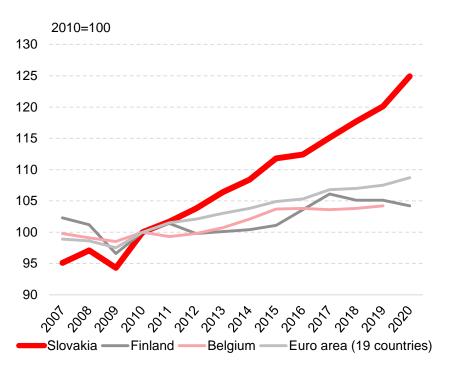
Source: Eurostat, EC

Strong Productivity and GDP Growth



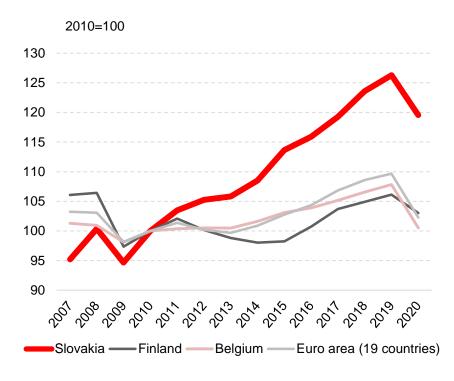
✓ Slovakia's real labor productivity and GDP per capita have consistently been higher compared to peers

Real labor productivity per hour worked



* Data for 2020 for Belgium is not available

GDP per capita (chain-linked volumes)

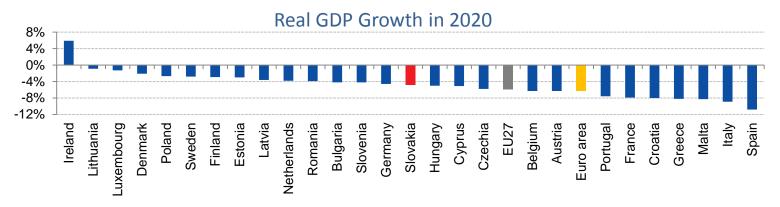


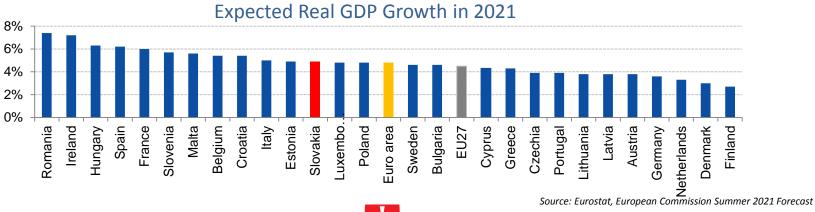


Economic Outlook – Better than EU Average



- The decline in Slovakia's real GDP growth in 2020 was milder than the EU average and the euro area average
- Second half of 2020 saw strong recovery mainly due to resilient manufacturing production and strong exports
- Outlook for 2021 is better than the EU and euro area average



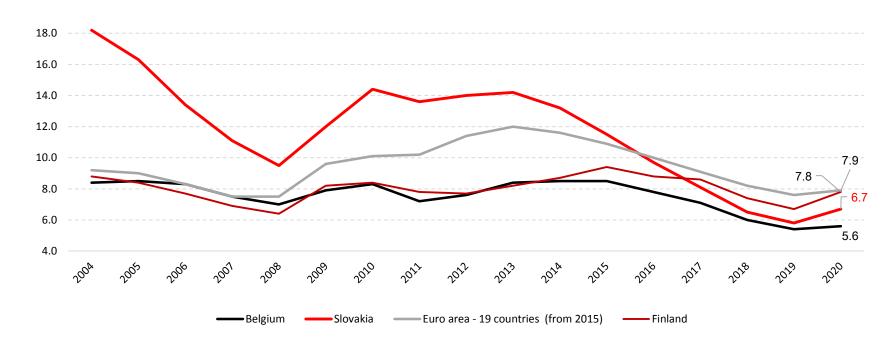


Unemployment Rate Increased Due to Crisis



- ▼ The unemployment rate declined towards historical minimum in 2019
- ✓ However, the pandemic naturally caused an increase in unemployment, in line with Eurozone peers

Unemployment Evolution versus Peers



^{*} Data for 2020 for other countries is not available yet, but an increase in the unemployment rate is also expected in those countries.

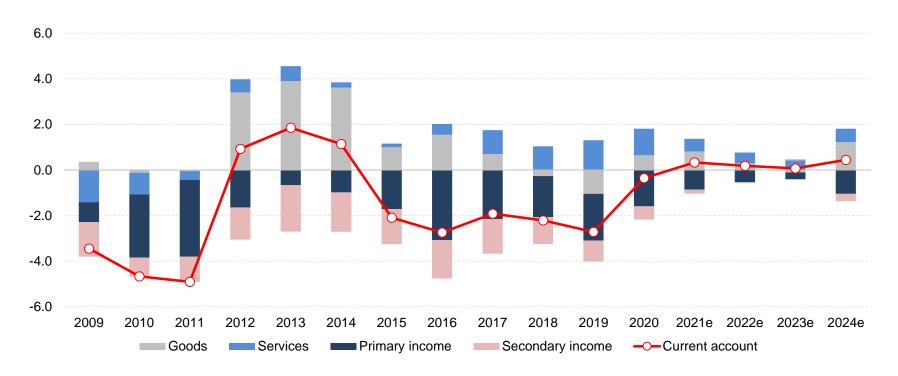


Open and Export-Oriented Economy



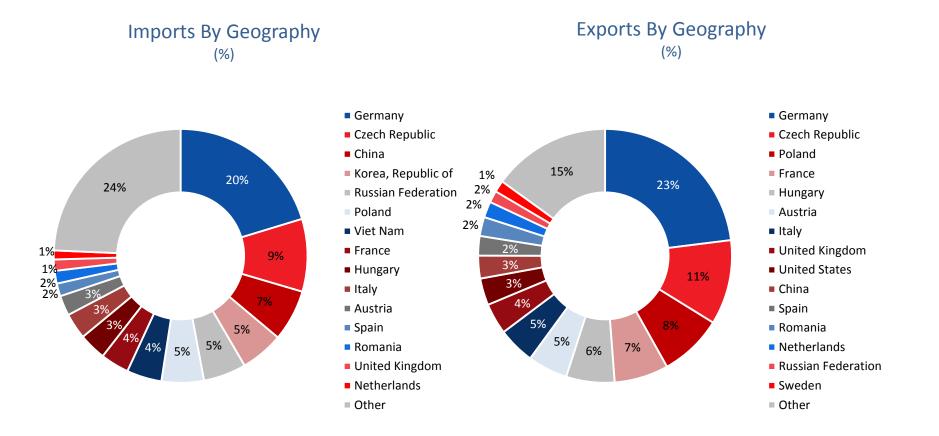
- External imbalances are curbed
- ✓ Strong export performance stabilizes the current account position

Economic Composition of Accounts (% of GDP)



Key Trading Partners in the First Half of 2021

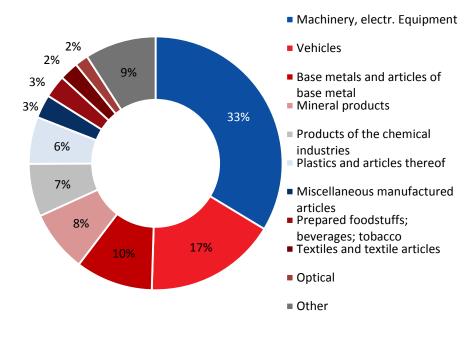




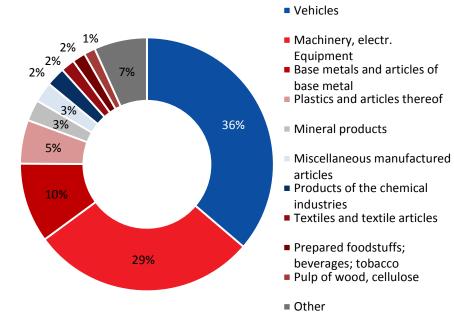
Key Export and Import Products in the First Half 2021







Exports by Product (%)



Ratings Reflect a Solid Credit Profile



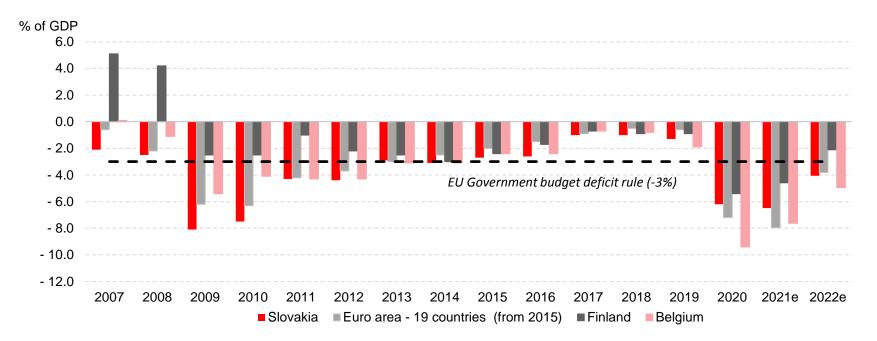
Rating Agency	Rating	Comments
Moody's	A2 Stable (June 2021)	"Government fiscal metrics remain strong in a global comparison against a level of institutional strength that, although high in a broader international comparison, continues to be constrained by long-standing issues related to the rule of law and control of corruption"
STANDARD &POOR'S	A+ Stable (May 2021)	"The stable outlook balances the consequences of the pandemic on public finances with our expectation of an economic rebound facilitated by a steady absorption of EU funds and continued investments from the private sector into Slovakia's productive capacity"
Fitch Ratings	A Negative (April 2021)	"Slovakia's banking sector is well-capitalised with strong asset quality. Fitch expects that the banking sector will be largely resilient to the crisis"

Prudent Fiscal Policy to be Reintroduced in 2022



- ✓ Since the Global Financial Crisis in 2009, Slovakia successfully reduced the government deficit by 6.8 p.p. of GDP (2019)
- ✓ Deficit deterioration since 2020 reflects the outbreak of COVID-19 pandemic
- ✓ Medium-term fiscal consolidation is expected to start in 2023 (structural consolidation of 1 p.p. of GDP annually)

General Government balance

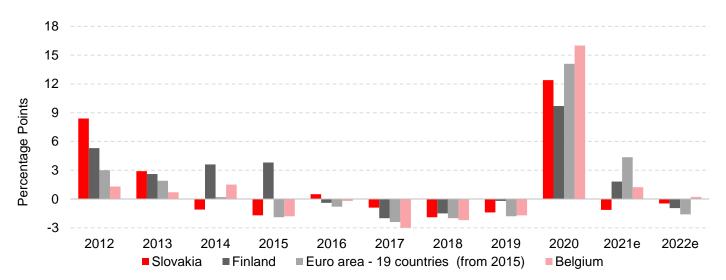


Government's Objective to Stabilize Post-Pandemic Debt



- ✓ Public debt on a declining trajectory since 2014, with cumulative decrease of 6.5% of GDP until 2019
- ✓ Previous debt to GDP ratio decline driven by macroeconomic growth, inflation and primary surpluses
- ✓ Outbreak of COVID-19 elevated public debt by more than 12 p.p. of GDP
- ✓ Medium-term objectives: 1) stabilization of debt to GDP ratio
 - 2) subsequent consolidation well below 60 %

Change in the Public Debt to GDP Ratio

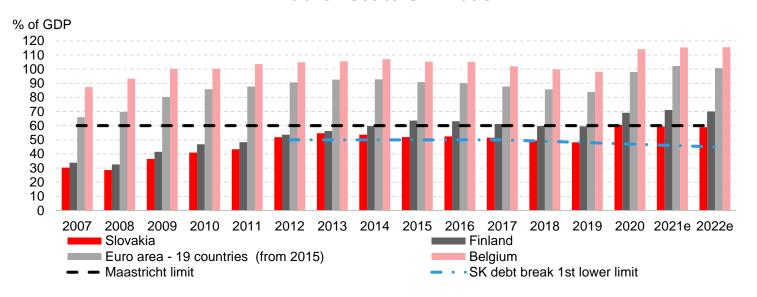


Long-term Debt Position Anchored by the Debt Brake



- ✓ Strong commitment to keep public debt below 50% of GDP "debt brake" (well below euro area average and Maastricht criterion)
- ✓ Fiscal responsibility act (national debt brake) became stricter starting from 2018:
 - ✓ Overall fiscal position worsened in 2020 due to outbreak of COVID-19
 - ✓ European Commission estimates debt to GDP ratio below 60% already in 2021
 - ✓ Government proposal of Fiscal Responsibility Act amendment to be approved in 2021

Public Debt to GDP Ratio



Prudent Debt Management Strategy

Debt Management in 2021



Financial needs originally planned at EUR 10.6 billion

- ✓ Positive development in State budget deficit and State Treasury funds
- ✓ Financial needs revised down to approximately EUR 7.1 billion
- ✓ State budget deficit for 2021 originally approved at EUR 8.1 billion (State budget for 2021); reality may be better

Issued EUR 5.0 billion bonds (as of 30.9.2021)

- ✓ EUR 1.5 billion via international Syndication
- ✓ EUR 3.5 billion via regular auctions (includes September auction)

Loans received in amount of EUR 0.3 billion

✓ Only EUR 330 million received from EU SURE programme

Expected activity till the end of 2021 (since 1.10.2021)

- ✓ SyndicatedEUR 0.8 billion via auctions
- ✓ transaction in size of EUR 1.0 billion (potentially larger)
- ✓ No T-bills, no loans



Debt Management in 2021 (cont'd)



Total redemptions EUR 2.5 billion

- ✓ EUR 1 billion bonds matured in March 2021
- ✓ EUR 1.5 billion T-bills matured in January and May 2021

One syndicated bond transaction in first half of the year

✓ EUR 1.5 billion 15Y benchmark issued in April with a re-offer yield of 0.435 % p.a.

Bond auctions stable on third Monday of each month except July, August & December

- ✓ Four bonds offered in the first half of the year; three bond auctions scheduled from September
- ✓ No special auctions, no auction with remuneration

Cheap financing continued

✓ Weighted average yield at 0.14% p.a. (new issuance, as of 30.9; recorded all time low); weighted average maturity 12.9 years (new issuance, as of 30.9)

Strong presence of ECB

- ✓ Continuing PSPP (holdings EUR 16.4 billion; as of end of August 2021) and PEPP (holdings EUR 6.7 billion; as of end of July 2021)
- ✓ In reality significantly lower monthly purchases compared to potential purchases based on ECB capital key



Debt Management Outlook in 2022



Total redemptions in 2022 only EUR 1.3 billion equivalent

- ✓ EUR 1.16 billion equivalent USD 1.5 billion bond maturing in May 2022
- ✓ EUR 0.14 billion equivalent CHF 0.175 billion bond maturing in April 2022

Uncertainty about state budget cash deficit

✓ Cash deficit of state budget around EUR 4.6 billion in 2022 (preliminary estimate)

Total gross financing needs will be around EUR 5.9 billion, depending on budget deficit

- ✓ EUR 2.0 3.0 billion can be issued via regular monthly auctions
- ✓ EUR 2.0 3.0 billion can be issued via syndications
- ✓ No T-bills
- ✓ No specific loans planned but could be arranged based on market conditions
- ✓ Issued amounts can change based on State Treasury funds development + liquidity buffer optimization

Ultra-long or foreign currency issuances are less likely

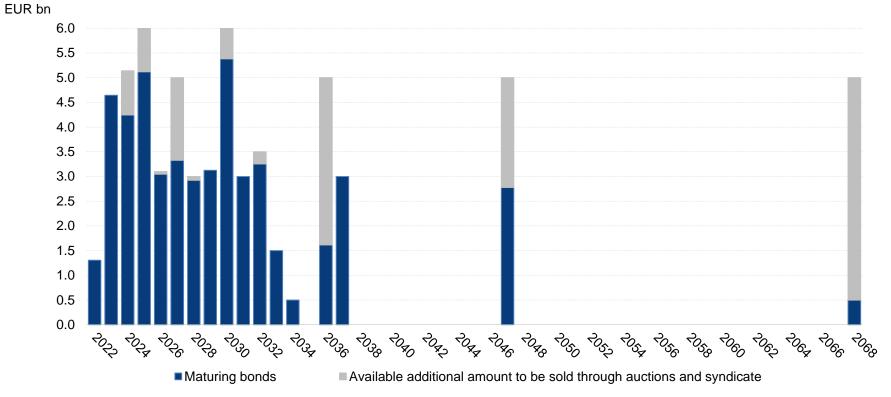


Bond Redemption Profile



- ✓ Smooth redemption profile not exceeding EUR 6 billion redemption in any single year
- ✓ Only small redemptions in 2022

Slovakia Bond Redemptions

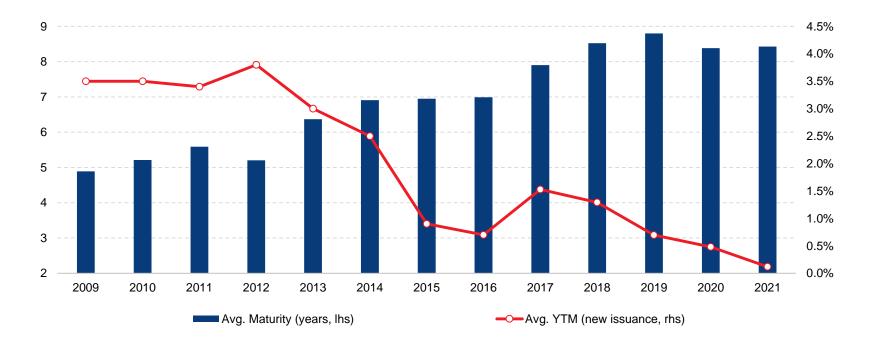


Government Bond Portfolio Metrics



- ✓ Average maturity increased steadily since 2012 maintained above 8 years since 2018
- ✓ At the same time average YTM was reduced significantly

Average Maturity and Yield Metrics for Slovakia



Risk Indicators Comparison



As of 31 March 2021	Slovakia	Belgium	France	Slovenia	Latvia	Germany	Austria	Euro Area
Average Life of Debt (years)	8.44	10.02	8.37	9.94	9.20	7.11	9.73	7.83
Refinancing Risk 1Y (% of total debt)	1.35	15.86	13.70	10.42	8.01	18.40	16.37	15.23
Refinancing Risk 5Y (% of total debt)	32.64	39.46	46.10	34.23	43.57	52.70	52.38	48.60
Refixing Risk 1Y (% of total debt)	1.36	16.31	23.91	10.83	9.55	25.30	16.99	24.01
Refixing Risk 5Y (% of total debt)	32.64	39.91	52.38	34.31	47.41	58.40	53.00	52.96
Foreign Debt to Total Debt (before derivatives) %	3.91	1.48	0.00	3.82	4.02	0.00	4.60	0.66
Foreign Debt to Total Debt (after derivatives) %	0.03	0.00	0.00	0.08	1.20	0.00	0.00	0.04

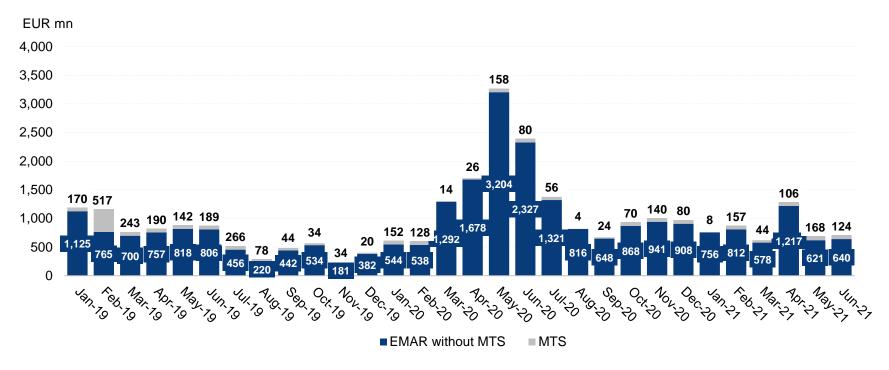
- ✓ Prudent risk management
- ✓ Average debt maturity of Slovakia at Euro Area level and comparable with higher rated issuers
- ✓ Sufficient space for short term financing and shock absorption

MTS Slovakia



- ✓ Introduction of MTS Slovakia in February 2018
- ✓ Quoting obligation for Primary Dealers
- ✓ Average monthly trading volume EUR 90 million since inception

Slovak PDs Secondary Market (EMAR)

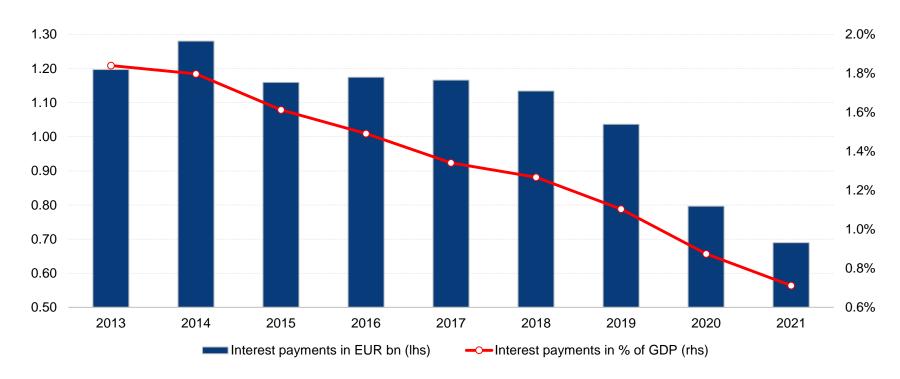


Interest Payments Development



- ✓ Interest payments are at historical lows as a percentage of GDP
- ✓ ECB's PSPP further helped in decreasing interest payments
- ✓ Sharp drop in 2021, 2020 and partially in 2019 due to significant premium received (bonds issued above par)

Interest Payment Dynamics for Slovakia

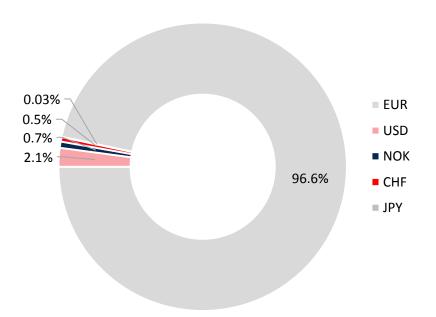


Low Currency Risk and Diversified Investor Base



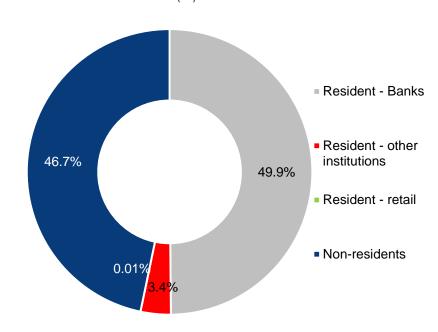
✓ Debt hedged against FX risk

Currency Breakdown (%)



✓ Increasing portfolio holdings of residents due to PSPP and PEPP

Investor Type Breakdown (%)*

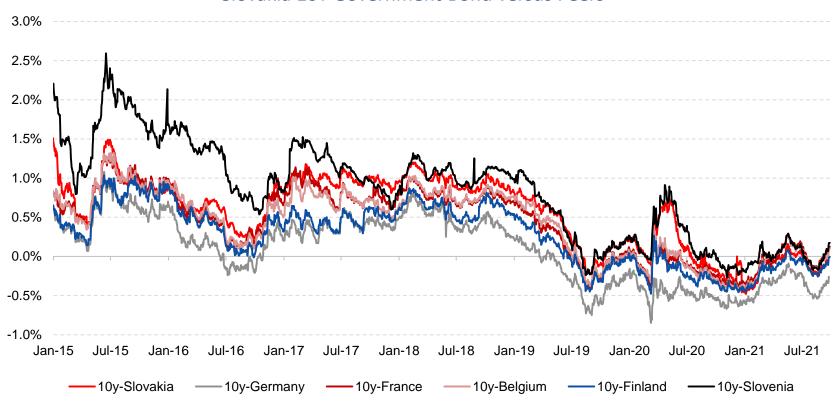


*Bonds held in Slovak Central Securities Depository Source: ARDAL, data as of June 30, 2021

Government Bond Yields



Slovakia 10Y Government Bond versus Peers



Note: Data for Slovenia not available for whole period



Auction Calendar 2021 - Bonds



Government Bonds					
Auction Date	Settlement Date				
18 January	20 January				
15 February	17 February				
15 March	17 March				
19 April	21 April				
17 May	19 May				
21 June	23 June				
20 September	22 September				
18 October	20 October				
15 November	18 November				

- ✓ Auctions on the third Monday of the month no auction during July, August and in December
- ✓ Settlement T+2 (Wednesday)
- ✓ Non-competitive part of the auction usually on the next day (Tuesday) with settlement T+1 (Wednesday)
- ✓ Possibility to include additional auctions based on the funding requirements and market conditions

Auction Calendar 2021 – Treasury Bills



- Currently there are no Treasury Bills auctions planned
- ✓ The auction can be added into the auction calendar based on state budget development.
- ✓ Treasury Bills are sold in competitive auctions (Dutch type single price)
- ✓ Settlement T+2

Primary Dealers of the Slovak Republic



- ✓ Barclays Bank Ireland PLC
- Citibank Europe PLC
- ✓ Československá obchodná banka, a.s. (KBC Group)
- ✓ Deutsche Bank AG
- ✓ HSBC Continental Europe S.A.
- ✓ J.P. Morgan AG
- ✓ NATIXIS
- ✓ Slovenská sporiteľňa, a.s. (Erste Group)
- ✓ Tatra banka, a.s. (RBI Group)
- ✓ UniCredit Bank Czech Republic and Slovakia, a.s.
- ✓ Všeobecná úverová banka, a.s. (Intesa Sanpaolo Group)

Contacts



Debt and Liquidity Management Agency Agentúra pre riadenie dlhu a likvidity – **ARDAL** Radlinského 32 813 19 Bratislava Slovak Republic <u>www.ardal.sk</u>

Reuters/Bloomberg: **DLMA**

Daniel Bytčánek Managing Director daniel.bytcanek@ardal.sk

Peter Šoltys Head of Debt Management Department

peter.soltys@ardal.sk





Disclaimer



THIS PRESENTATION IS NOT AN OFFER OR SOLICITATION OF AN OFFER TO BUY OR SELL SECURITIES. IT HAS BEEN PREPARED FOR INFORMATION PURPOSES ONLY. THIS PRESENTATION IS NOT INTENDED TO CONTAIN ALL OF THE INFORMATION THAT MAY BE MATERIAL TO AN INVESTOR. BY READING THE PRESENTATION SLIDES YOU AGREE TO BE BOUND AS FOLLOWS:

This document is not for distribution in, nor does it constitute an offer of securities in, the United States, Canada, Australia or Japan. Neither the presentation nor any copy of it may be taken or transmitted into the United States, its territories or possessions, or distributed, directly or indirectly, in the United States, its territories or possessions or to any US person as defined in Regulation S under the US Securities Act 1933, as amended (the "Securities Act"). Any failure to comply with this restriction may constitute a violation of United States securities laws. Accordingly, each person viewing this document will be deemed to have represented that it is located outside the United States. Securities referred to herein may not be offered or sold in the United States absent registration or an exemption from registration. The Issuer has not registered and does not intend to register any securities that may be described herein in the United States or to conduct a public offering of any securities in the United States. This communication is being directed only at persons having professional experience in matters relating to investments and any investment activity to which this communication relates will be engaged in only with such persons. No other person should rely on it. This document is not for distribution to retail customers. This presentation may only be distributed to and is directed solely at (a) persons who have professional experience in matters relating to investments falling within article 19(1) of the Financial Services and Markets Act 2000 (Financial Promotion) Order 2005 (the "Order") or (b) high net worth entities falling within article 49(2)(a) to (d) of the Order, and other persons to whom it may be lawfully communicated, falling within article 49(1) of the Order (all such persons together being referred to as "relevant persons").

This presentation may include forward-looking statements. Forward-looking statements involve all matters that are not historical by using the words "may", "will", "would", "should", "expect", "intend", "estimate", "anticipate", "target", "believe" and similar expressions or their negatives. Such statements are made on the basis of assumptions and expectations that the Issuer currently believes are reasonable but may not materialize. Any forward-looking statements made by or on behalf of the Issuer speak only as at the date of this presentation. The Issuer undertakes no obligation publicly to release the results of any revisions to any forward-looking statements in this document that may occur due to any change in its expectations or to reflect events or circumstances after the date of this document.

NO ACTION HAS BEEN MADE OR WILL BE TAKEN THAT WOULD PERMIT A PUBLIC OFFERING OF ANY SECURITIES DESCRIBED HEREIN IN ANY JURISDICTION IN WHICH ACTION FOR THAT PURPOSE IS REQUIRED. NO OFFERS, SALES, RESALES OR DELIVERY OF ANY SECURITIES DESCRIBED HEREIN OR DISTRIBUTION OF ANY OFFERING MATERIAL RELATING TO ANY SUCH SECURITIES MAY BE MADE IN OR FROM ANY JURISDICTION EXCEPT IN CIRCUMSTANCES WHICH WILL RESULT IN COMPLIANCE WITH ANY APPLICABLE LAWS AND REGULATIONS. THIS DOCUMENT DOES NOT DISCLOSE ALL THE RISKS AND OTHER SIGNIFICANT ISSUES RELATED TO AN INVESTMENT IN ANY SECURITIES OF THE ISSUER. PRIOR TO ENGAGING IN ANY TRANSACTION, POTENTIAL INVESTORS SHOULD ENSURE THAT THEY FULLY UNDERSTAND THE TERMS OF THE SECURITIES AND ANY APPLICABLE RISKS. THIS DOCUMENT IS NOT A PROSPECTUS FOR ANY SECURITIES REFERENCED HEREIN AND NO PROSPECTUS HAS BEEN OR WILL BE PREPARED AND APPROVED BY RELEVANT AUTHORITIES IN RESPECT OF ANY SECURITIES REFERENCED HEREIN IN ANY JURISDICTION. INVESTORS SHOULD ONLY SUBSCRIBE FOR ANY SECURITIES DESCRIBED HEREIN ON THE BASIS OF INFORMATION IN THE RELEVANT OFFERING CIRCULAR AND TERMS AND CONDITIONS AND NOT ON THE BASIS OF ANY INFORMATION PROVIDED HEREIN.